Use Of Palm Kernel Cake As Low Cost Biosorbent For The Removal Of Cadmium From Aqueous Solution

S.Silas¹, D.Sailaja², G.H.Rao³

¹(Department of Biotechnology, GITAM Institute of Technology, GITAM University, Gandhinagar, Visakhapatnam-530045, Andhra Pradesh, India) ²(Department of Biotechnology, GRIET, Nizampet Road, Bachupally, Kukatpally, Hyderabad-500090 Telangana, India) ³(Department of Chemical Engineering & Biotechnology, ANITS, Sangivalasa, Visakhapatnamt-531 162, Andhra Pradesh, India) Corresponding Author: S.Silas

Abstract: Heavy metals are a threat to human health and ecosystem. These days, great deal of attention is being given to green technologies for purification of water contaminated with heavy metal ions. Biosorption is one among such emerging technologies, which utilizes naturally occurring waste materials to sequester heavy metals from wastewater. Cadmium has hazardous impact on living beings; therefore, its removal through green and economical process is an important task. The aim of the present study is to utilize the locally available palm kernel cake as an biosorbent for cadmium removal from aqueous solution. Activated carbon prepared using from palm kernel cake was used for the experimental work. Batch experiments were performed at room temperature. The critical parameters studied were effects of pH, contact time, initial metal ion concentration and biosorbent dose on the biosorption of cadmium. The maximum biosorption was found to be 10.28 %. The kinetic data were found to best fit the pseudo-second order equation. High biosorption rates were obtained in the initial 30 min, and biosorption equilibrium was then gradually achieved in about 50 min. Biosorption increased with increase in pH for a range of 1 to 5. The equilibrium biosorption results closely followed the Langmuir isotherm. The values of constants were calculated from isotherms. The results indicated that activated palm kernel cake could be developed as a potential material to be used in green water treatment devices for removal of metal ions.

Keywords: Biosorption, activated palm kernel cake, cadmium, batch experiments, isotherms.

Date of Submission: 28-08-2017

Date of acceptance: 13-09-2017

I. Introduction

Water pollution due to toxic heavy metals has been a major concern for scientists. Metals can be distinguished from other toxic pollutants, since they are non-biodegradable and can be concentrated and accumulated throughout the food chain and tissues. A variety of industries are responsible for the release of heavy metals into the environment through their effluents. Cadmium [Cd(II)] is a non-essential and a non-biodegradable metal ion which slowly accumulates in the body of living creatures, usually through food chain. It is one of the metals with the greatest potential hazard [1]. Cadmium enters in the water bodies through wastes generated from industrial processes such as casting of various cadmium alloy products, coating telephone cables, ceramics, metal electroplating, plastic manufacturing, metallurgical processes, industries of pigments and Cd/Ni batteries [2][3]. Cadmium is also found in domestic products like tobacco products, phosphate fertilizer, polyvinyl chloride (PVC) products, photo cells, petrol, oils, etc. [4].

Due to the toxicity and bioaccumulation of heavy metals various governmental agencies have imposed strict environmental legislations on waste water discharge. Government of India, has set Minimal National Standards (MINAS 2001) of 0.2 mg/l for Cd(II) for safe discharge of the effluents containing this metal ion into surface waters. Cd(II) is considered as a priority pollutant by the US Environmental Protection Agency. Environmental agencies set permissible limits for their respective levels in drinking water and other types of waters [5]. The permissible limit for Cd(II) as described by WHO is 0.005 mg/l (WHO 1971), this value is considered as the threshold for the protection of public health.

Cadmium is extremely toxic in relatively low dose [6]. It is an irritant to the respiratory tract. The harmful effects of cadmium include number of acute and chronic disorders [3]. "Itai-Itai" disease in Japan due to cadmium toxicity is well known. Cadmium is also responsible for kidney damage, renal disorder, high blood pressure, destruction of red blood cells [7], pulmonary emphysema, hypertension [8] and bone diseases

(osteomalacia, osteoporosis) [9]. Prolonged exposure to this pollutant can cause anemia and a yellow stain that gradually appears on the joints of the teeth.

There are several methods to treat the contaminated water; the selection of the treatment methods is based on the level of the waste and the cost of treatment [10]. Conventional methods for the removal of the heavy metal ions from wastewaters include chemical precipitation, electro flotation, ion exchange, reverse osmosis and biosorption onto activated carbon. These methods have been found to have certain limitations, since they often involve high capital and operational costs, incomplete removal [11] and may be associated with the generation of secondary waste which is again to be treated or to be safely disposed off [12].

Biosorption is very economical and effective process [13] [14]. Biosorption has advantages over the other methods because of its simple design with a sludge-free environment and can involve low investment in terms of both initial cost and land required. Activated carbon has been recognized as a highly effective biosorbent for the removal of heavy metal ion from the concentrated and dilute metal-bearing effluents [15] [16]. The high cost of activated carbon has prompted a search for cheaper substitutes. Many studies are recently devoted to use different biosorbent materials in processes involving the removal of Cd(II) ions from aqueous effluents with the aim of finding cheaper replacements for expensive conventional sorbent materials in different situations.

Natural materials that are available in large quantities and certain wastes from agricultural operations have potential to be used as low-cost biosorbents, as they represent unused resources, widely available and are environmentally friendly [17]. Many investigators have used inexpensive sorbent materials such as cassava waste [18], waste material [19], rice polish, and waste tea [20].

The efficiency of some plant materials to remove metals, which commonly occur in industrial effluents, has been studied. Among many biosorbents naturally available plant material can be used as an inexpensive method for metal ions removal from synthetic solutions and industrial effluents [21]. Olive cake [22], barley straw [23], Typha leaf powder [24], neem bark [25], mangosteen [26] coffee ground [27], peanut shell [28] plant material [14] has been used for such removals. The effects of factors such as contact time, pH and initial metal ion concentration were investigated [29] [1] [30] [31].

The use of activated carbon for biosorption of heavy metals has been emphasized recently, as it is considered to be a practically effective biosorbent for the removal of heavy metals at trace quantities [32]. Locally generated low cost materials have been tested in the production of activated carbon. Materials that are available in large quantities are wastes from agricultural operations [33]. Studies show that these materials have high carbon content and are effective as biosorbent in removing heavy metal pollutants from soil, water, air and has continued to increase over the years [34] [35]. Some of the materials used to prepare activated carbons include coconut husk and goat skin, hazel nut shells, rise husk and cashew nut shells [36] [37] [38] [39].

Present work deals with the evaluation of efficiency of activated palm kernel cake (PKC), which is the solid residue left behind after the extraction of oil from the kernels of the palm fruits. The global production of Palm Kernel Cake (PKC), a by-product of oil extraction from the nut of the palm tree, *Elaeis guineensis*, is ever increasing due to the tremendous growth of the oil palm industry in many parts of Asia and Africa (PORLA, 2000). World producers of palm kernel include Malayasia, Indonesia, Nigeria, Colombia, India, and Thailand. Palm trees are widely cultivated in the state of Andhra Pradesh, India. Several parts of the palm tree are efficiently used as sorbent in different forms for the removal of heavy metals [40] [41].

The low cost activated carbon prepared from palm kernel oil cake residue an agricultural waste is used for this work which has great potential to be used as biosorbent for heavy metals. Batch experiments were done to study the effects of variables such as contact time, pH, initial metal ion concentration and activated (PKC) dosage on Cd(II) removal. The applicability of different isotherm equations were tested by the data obtained and kinetics of biosorption was also studied. Process used in the present study is rather simple, cost-effective and easy to extrapolate at larger scale for a practical application of the removal of heavy metal ions.

II. Materials and Methods

2.1 Preparation of the biosorbent

In this work activated carbon was prepared from PKC. The cake was collected from the local palm oil distillery unit of Vizianagaram district in Andhra Pradesh, India. The cake was washed, sundried and heated in the oven for 12 hours at 55 $^{\circ}$ C. The dried PKC was carbonized in a muffle furnace at 800 $^{\circ}$ C for 2 hrs. The carbonized PKC was then soaked completely in a 25% concentrated solution of CaCl₂, the gases that are formed due to exothermic reaction are allowed to escape for the first 3 min. and then covered with a lid for 24 hours. The sample is shifted to a drain tray where it is allowed to drain for 30 minutes and repeatedly washed with distilled water to remove traces of chemical. The washed sample is now placed in an oven for 2 hours at 110°C. The chemically activated carbon of PKC is then cooled and sealed in polythene bags to keep away from moisture and dust for further use.

2.2 Preparation of the metal solution

Analytical reagent (AR) grade of chemicals were used for analysis. Appropriate amount of $3CdSO_4.8H_2O$ salts were dissolved in 1L of distilled water to prepare a stock solution of cadmium. The test solutions of cadmium ions were prepared by appropriate dilution of stock solution.

2.3 Batch biosorption studies

Batch biosorption studies were carried out by adding known weight of activated PKC to a 50 ml solution of metal ion under different test conditions. The uptake capacity of Cd(II) was studied. The effect of solution pH, contact time, initial metal ion concentration and dosage of activated PKC were studied by varying any one of the process parameter and keeping the other parameters constant. The biosorption experiments of Cd(II) were conducted at 30° C in a thermostated rotary shaker at 120 rpm speed. The biosorbent was separated from the solution by filtration with Whatman filter paper number (0.45 µm). The residual metal ions were analyzed using an atomic biosorption spectrophotometer (nova 350 ®, Analytik Jena, Germany). Biosorption data obtained were applied for testing the applicability of different isotherms equations. Blank samples were also run under similar conditions. Each of the studies was conducted in triplicates and the mean value was used for calculations. The amount of Cd(II) sorbed per unit mass of the biosorbent was evaluated by using the following equations:

$$q_e = \frac{(C_0 - C_e) \times V}{W}$$

The percentage removal of Cd(II) was calculated as follows:

% removal of Cd(II) =
$$\frac{C_0 - C_e}{C_0} \times 100$$

Where q_e is the amount of heavy metal ion adsorbed per unit weight of the biosorbent in mg/g, V is the volume of the solution treated in L, C_0 is the initial concentration of metal ion in mg/L, C_e is the equilibrium metal ion concentration in mg/L and m is the mass of the biosorbent in grams.

2.4 Kinetics experiments

In order to understand the biosorption kintecis on the process of biosorption, the agitation period was varied from 1 to 120 min using appropriate amount PKC in 50 ml of metal solution (10 g/l), without adjusting the pH. The samples were were agitated on a rotary shaker. Samples were withdrawn from the solution at definite time intervals until equilibrium was reached. The residual metal ion concentration was calculated as mentioned earlier. Data obtained were applied to different kinetic equations.

III. Results and Discussions

3.1 Effect of contact time on sorption efficiency

The effect of contact time on the removal of Cd(II) biosorption on activated PKC was studied and the results were shown in the Fig.1. The data obtained from the biosorption of Cd(II) ions onto the activated PKC showed that the biosorption increased with increase in contact time. The biosorption of Cd(II)ions onto activated PKC was rapid for the first 30 min and equilibrium was nearly reached after 50 min. Hence, in the present work 50 min. was chosen as the equilibrium time. Generally the removal rate of sorbate is rapid initially, but it gradually decreases with time until it reaches equilibrium. The rate in percent of Cd(II) ions removal is higher in the beginning due to the large surface area of the biosorbent being available for the biosorption of the metals. As the surface sites become exhausted, the rate of uptake is controlled by the rate of transport from the exterior to the interior sites of the biosorbent particles [42]. It is also relevant that since active sorption sites in a system have a fixed number and each active sites can adsorb only one ion in a monolayer, the metal uptake by the sorbent surface will be rapid initially, slowing down as the competition for the decreasing availability active sites intensifies by the metal ions remaining in the solution [42]. Similar results for agitation time was observed with other biosorbents [43][44][45].

3.2 Effect of solution pH on sorption efficiency

pH governs both the speciation of metals and the dissociation of active functional sites on the biosorbent [46]. It is one of the most important factors affecting metal biosorption onto sorbent, as hydrogen ions compete with the adsorbate [47]. This parameter is directly related with competition ability of hydrogen ions with metal ions to active sites on the activated PKC surface. Generally, metal biosorption involves complex mechanism of ion-exchange, chelation, biosorption by physical forces and ion entrapment inter and intrafibrillar capillaries and spaces of the structure of biosorbent. The effect of solution pH on the biosorption of Cd(II) ions onto activated PKC was evaluated within the pH range of 1-7 and the result is shown in Fig.2. Cd(II) removal

recorded its minimum values at pH 1. There was an increase in the percentage of Cd(II) removal with an increase in pH from 1-5 and showed marginal downward trend from pH 5. The maximum biosorption was found to be 83.55 % for Cd(II) ion at pH 5.

It may be due to the fact that active biosorption sites remain protonated at low pH, and become less available for metal ion biosorption. As pH increases, the concentration of H^+ ions decreases, hence they do not compete with metal ions on the biosorption sites, the more biosorbent surface with negative charge will easily attract the positively charged Cd(II) ions [48]. Optimum pH was found to be 5 for further experiments. At higher pH cadmium hydroxide starts precipitating from the solution, making actual biosorption studies impossible [49]. This result confirms the earlier report that the biosorption is pH-dependent [50]. Similar results of the same effect were observed for other biosorbents [51] [52][53].

3.3 Effect of initial cadmium ion concentration on sorption efficiency

The Cd(II) uptake is particularly dependent on initial Cd(II) ion concentration. At low concentration values, Cd(II) ions are adsorbed at specific sites, while with increasing Cd(II) ion concentrations the specific sites are saturated with and exchange sites are filled. The different concentrations of Cd(II) ion solutions of 20, 50, 100, 150 and 200 mg/L were used and the experiments were performed at room temperature $(30^{\circ}C)$ with contact time of 50 min. Fig.3.shows the effect of metal concentration on the percent removal of Cd (II) ions. From the figure it was shown that the percentage Cd(II) ion biosorption decreased from 83.55 % to 44.9 % with the increment of initial Cd (II) ion concentration. At the lower Cd(II) ion concentration, the Cd(II) removal percentage was higher due to a large surface area of the activated PKC being available for the biosorption of Cd(II) ions. When the concentration of Cd(II) ion solution became higher, the Cd(II) removal percentage was lower because the available sites of the biosorption became less. At a higher initial Cd(II) ions concentration, the ratio of initial number of moles of Cd(II) ion to the available biosorption surface area was higher and as a result biosorption percentage was less. Identical effect for initial cadmium concentration was observed with other biosorbents [54][55]

3.4 Effect of activated PKC dosage on sorption efficiency

The activated PKC dose is an important parameter because this determines the capacity of the activated PKC for a given initial Cd(II) ion concentration, Fig.4 shows the influence of activated PKC concentration on Cd(II) biosorption and it was examined by varying activated PKC dosage from 10 - 60 g/L while keeping the volume of Cd (II) ion solution constant at pH of 5. The percentage of Cd (II) ion removal steeply increases with the activated PKC dosage upto 20 mg/L. This result can be explained by the fact that the biosorption sites remain unsaturated during the biosorption whereas the number of sites available for biosorption sites increased by increasing the biosorbent dose. The maximum biosorption efficiency of Cd(II)ion onto activated PKC was found to be 85.1 % at activated PKC dosage of 20 g/L. There was a non-significant increase in the percentage removal of Cd(II) ion when the activated PKC increases beyond the 20 g/L. This suggests that after a certain dosage of biosorbent, the maximum biosorption is attained and hence the amount of ions remains constant even with further addition of dosage of biosorbent. Similar trend is reported for other biosorbents [56][57].

3.5 Effect of temperature on sorption efficiency

Experiments were performed at different temperatures 20, 25, 30, 40, 60 and 90 0 C at a concentration of 20 mg/L and pH of 5.0. The biosorption increased from 84% to 87.05% with the rise in temperature from 20 to 90 0 C (Fig.5). The results showed that the sorption was endothermic in nature. Since sorbent is porous in nature and possibilities of diffusion of sorbate cannot be ruled out therefore, increase in the biosorption with the rise of temperatures favors the sorbate transport within the pores of the sorbent [58]. The increased sorption with the rise of temperature is also due to the increase in the number of the sorption sites generated because of breaking of some internal bonds near the edge of active surface sites of sorbent [59][60].

3.5.1 Thermodynamic Parameters

Thermodynamic parameters such as free energy (ΔG^0), enthalpy (ΔH^0) and entropy (ΔS^0) change of biosorption can be evaluated from the following equations [14,15]:

$$K_c = \frac{C_{Ae}}{C_e}$$

(3)

Where, K_c is the equilibrium constant and C_{Ae} and C_e (both in mg L⁻¹) are the equilibrium concentrations for solute on the sorbent and in the solution, respectively. The K_c values are used in Eqs. (4) and (5) to determine the ΔG^0 , ΔH^0 and ΔS^0 :

 $\Delta G^0 = -RT \ln K_a$

 $\Delta G^{*} = -RI \ln K_{c}$ (4) The K_c may be expressed in terms of the ΔH^{0} (K cal mol⁻¹) and ΔS^{0} (cal mol⁻¹ K⁻¹) as a function of temperature:

$$\ln K_{c} = -\frac{\Delta H^{0}}{RT} + \frac{\Delta S^{0}}{R}$$
$$\log(\frac{q_{e}}{C_{e}}) = \frac{\Delta S^{0}}{R} - \frac{\Delta H^{0}}{RT}$$
(5)

Thermodynamic parameters such as free energy (ΔG^0), enthalpy (ΔH^0) and entropy (ΔS^0) are determined from the slope and intercept of the plots of log (q_e/C_e) vs 1/T Fig.6. The ΔG^0 values which were calculated using the biosorption of Cd(II) ion on activated PKC decreased, when the temperature was increased from 293 to 333 K which is shown in the figure. The process was thus endothermic in nature. The plot was used to compute the values of thermodynamic parameters. The value of enthalpy change (ΔH^0) and the entropy change (ΔS^0) recorded from this work are presented in Table 1. The Gibbs free energy ΔG^0 is small and negative but decreases with increase in temperature, indicating that the biosorption process lead to a decrease in Gibbs energy. The negative ΔG^0 value indicates that the process is feasible and spontaneous in the nature of biosorption; positive ΔH^0 value suggests the endothermic nature of biosorption and ΔS^0 can be used to describe the randomness at the activated PKC solution interface during the sorption. The thermodynamic parameters thus indicate that this biosorption process can be used for the removal of Cd(II) ions by activated PKC. A comparision of the thermodynamic parameters of other biosorbents are reported in Table 2.

3.6 Biosorption isotherm models

The analysis of the biosorption isotherms data by fitting them into different isotherm models is an important step to find the suitable model that can be used for design process. The experimental data were applied to the two-parameter isotherm models: Langmuir [65] and Freundlich [66].

An biosorption isotherm is characterized by certain constants; their values express the surface properties and affinity of the biosorbent. The experimental data for the uptake of cadmium ions were applied to both the Freundlich and Langmuir isotherm models as shown in Figs. 7 and 8, respectively. These Freundlich and Langmuir parameters compare well with those of other biosorbents that have been reported [1]. The values of the parameters show that activated PKC is a good biosorbent for the uptake of Cd(II) ions from aqueous solution.

The Langmuir expression is valid for monolayer biosorption onto a surface with finite number of identical sites (homogenous) without any interaction between adsorbed ions. The Langmuir expression or equilibrium ion removal is given by:

$$q_e = \frac{q_{\max} K_L C_e}{1 + K_L C_e} \tag{6}$$

Where qe is Cd(II) ions concentration at equilibrium (mg/g); qmax, maximum metal uptake per unit mass of activated PKC (mg/g) biosorption capacity; K_L , Langmuir constant (L/µg) related to energy of sorption; C_e , concentration of Cd(II)ions in aqueous phase. The values of q and K_L are the characteristics of the Langmuir model. They can be determined by linearizing equation (6).

$$\frac{C_e}{q_e} = \frac{1}{K_L q_m} + \frac{Ce}{q_m}$$

(7)

The KL value, related to energy of biosorption, was used to evaluate the dimensionless parameter known as separation factor (RL) using the equation

$$R_L = \frac{1}{1 + K_L C_e}$$

where C_e is the equilibrium initial concentration (μ g/L) of the adsorbate and K_L is the Langmuir equilibrium constant (L/ μ g).

The value of separation parameter $R_{\rm L}$ provides important information about the nature of biosorption. The value of $R_{\rm L}$ indicates the nature of Langmuir isotherm to be irreversible ($R_{\rm L}$ = 0), favorable ($0 < R_{\rm L} < 1$), linear ($R_{\rm L}$ = 1) or unfavorable ($R_L > 1$).

The Freundlich expression is an empirical equation based on biosorption on a monolayer heterogeneous surface with interactions between adsorbed molecules and was used to estimate the biosorption capacity and intensity of metal ions towards the biosorbent.

Freundlich isotherm:

 $q_e = K C_e^{1/n}$

(8)

(9)

Where, K is the Freundlich constant indicating the biosorption capacity and n is the Freundlich constant, indicating the biosorption intensity.

The above equation (8) is rearranged in linear form to give:

$$\log q_e = \log K + \frac{1}{n} \log C_e$$

Where, K and n are determined from the intercept and slope of the plot of log qe versus log Ce.

3.6.1 Langmuir isotherm

The plot of C_e/q_e Vs C_e show that the experimental data fitted reasonably well to the linearised equation of the Langmuir isotherm over the whole Cd(II) ion range studied. The correlation coefficient was 0.9896, q_m and K_L were evaluated from the slope and intercept of the plot as 10.28 mg/g and 0.050 L/mg respectively. The essential characteristics of the Langmuir isotherm parameters can be used to predict the affinity between the sorbate and sorbent using separation factor or dimensionless equilibrium parameter, " R_L ". The value of separation parameter R_L provides important information about the nature of biosorption.). The R_L was found to be 0.050 for concentration of 20 mg/L of Cd (II) which signifies favourable biosorption process.

3.6.2 Freundlich isotherm

The linear plot of log q_e vs log C_e Fig.8 showed that the Freundlich isotherm was also well representative for the Cd(II) ions removal by the activated PKC. The correlation coefficient was 0.9680. K_f and n were calculated from the slope of the Freundlich plot and were found to be 1.100 (mg/g) $(1/mg)^{1/n}$ and 0.461 respectively. The magnitude of K_f and n shows easy separation of heavy metal ion from wastewater and high biosorption capacity. The value of n, which is related to the distribution of bonded ions on the biosorbent surface, represents beneficial biosorption if it is between 1 and 10. The n value for activated PKC was found to be less than 1, indicating that biosorption of Cd (II) is unfavourable.

Table 3 gives isotherm parameters for both Langmuir and Freundlich isotherms. From linear correlation coefficients of the biosorption isotherm, it is noted that the Langmuir isotherm model exhibits a better fit to the sorption data of Cd(II) ions. The comparison of maximum monolayer biosorption onto various biosorbents was presented in Table 4. It shows that the activated PKC studied in this work has good biosorption capacity.

3.7 Biosorption kinetics

In order to investigate the controlling mechanism such as chemical reaction and mass transfer, the pseudo-first-order [74] and pseudo-second-order [75] were applied to model the kinetics of cadmium (II) biosorption onto activated PKC.

We attempted to analyze the biosorption data using pseudo first-order and pseudo second-order kinetic models. Lagergren pseudo-first-order model assumes that the rate of occupation of sorption sites is proportional to the number of unoccupied sites [76], i.e., rate of change of solute uptake with time is directly proportional to the difference in the saturation concentration and the amount of solid uptake with time. The general form of this model is expressed as

$$\frac{dq_t}{dt} = k_1(q_e - q_t)$$

 q_e and q_t are amount of adsorbate (mg/g) at time t and at equilibrium, respectively. k_1 is the rate constant of pseudofirst-order biosorption. Integrated form of equation is

$$\frac{q_t}{q_1} = 1 - e^{(-k_1 t)}$$

It can be also written as

$$\log(q_{e} - q_{t}) = \log q_{e} - \frac{k_{1}t}{2.303}$$

Linear plot of $\log(q_e - q_t)$ versus t shows the applicability of pseudo-first-order kinetic model [77][78][79]. The rate constant k_1 and equilibrium amount of metal ion q_e can be obtained from the slope and the intercept of plot. The pseudo-second-order model [79] is based on sorption capacity of solid phase.

$$\frac{dq_t}{dt} = k_2 (q_e - q_t)^2$$

Where k_2 is rate constant of pseudo-second-order biosorption (g mg⁻¹ min⁻¹). Integrated linear form of equation is

$$\frac{t}{q_t} = \frac{1}{k_2 q_e^2} + \frac{t}{q_e}$$

(10)

This is the linear form of Ho second-order model. The plot of t/qt versus t (Fig. 4) shows the kinetic data of biosorption of cadmium ions on the biosorbent. The good fit of kinetic data in second-order rate expression shows excellent linearity with high correlation coefficient R^2 . The rate constant k_2 and equilibrium amount of metal ion q_e can be obtained from the slope and the intercept of plot

3.7.1 The pseudo-first-order kinetic model

The biosorption of Cd(II) ion from an aqueous solution to activated PKC can be considered as a reversible process with equilibrium being established between the solution and activated PKC. According to Arivoli and Thenkuzhal [80] a plot of log (qe- qt) versus time (min) is linear, if the pseudo-first order kinetics is obeyed. The plots for Cd(II) biosorption kinetics are represented in Fig.9 The values of kinetic constant (k_1) were calculated from the slope of the plot. The calculated values of k_1 and q_e for the initial concentration of 20 mg/l were 0.0495 and 0.405 mg/g respectively for activated PKC. The correlation coefficients for the pseudo-first order kinetic model are low. Moreover, a large difference of equilibrium biosorption capacity (q_e) between the experiment and calculation was observed, indicating a poor pseudo first-order fit to the experimental data.

3.7.2 The pseudo-second-order kinetic model

The kinetic data were further analyzed using Ho's pseudo second-order kinetic model. This model is based on the assumption that the sorption follows second order chemisorption. The plot of t/q_t versus t (Fig.10) should give a straight line if pseudo-second-order kinetics is applicable and the parameters q_e , and k are determined to be 1.695(mg/g) and 0.391 (g mg⁻¹ min⁻¹) from the slope and intercept of the plot respectively. In addition, the calculated q_e values also agree with the experimental data in the case of pseudo-second-order kinetics. These suggest that the biosorption data are well represented by pseudo-second-order kinetics and thus support the assumption [79] that the rate-limiting step of Cd (II) ion onto activated PKC may be chemisorption. Kinetic parameters obtained for Cd (II) biosorption are presented in Table 5.

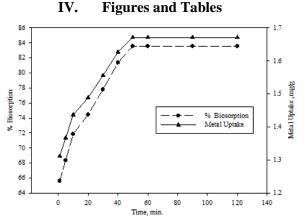


Fig. 1. Effect of agitation time on Cd(II) removal by activated PKC

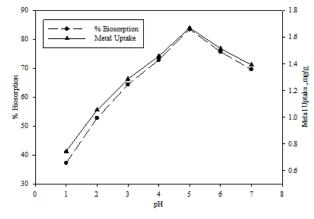


Fig.2. Effect of pH on Cd(II) removal by activated PKC

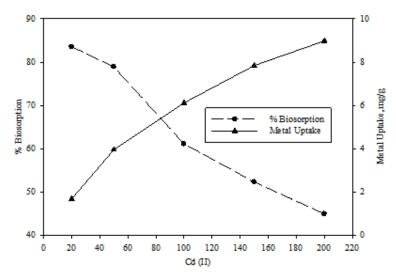


Fig. 3. Effect of initial cadmium concentration on Cd (II) removal by activated PKC

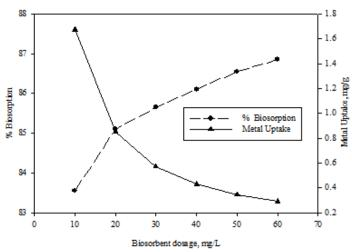


Fig.4. Effect of biosorbent dosage on Cd(II) removal by activated PKC

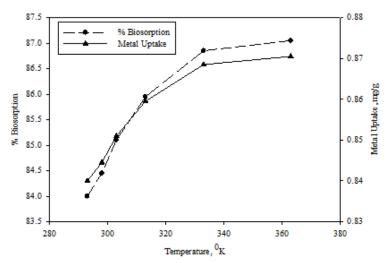


Fig. 5. Effect of temperature on Cd (II) removal by activated PKC

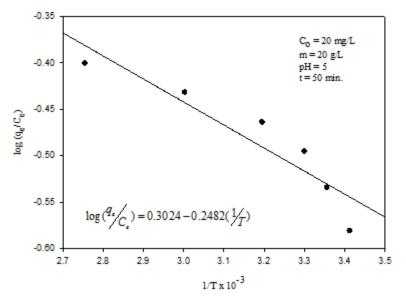


Fig. 6. Vant hoff plot for biosorption of cadmium by activated PKC

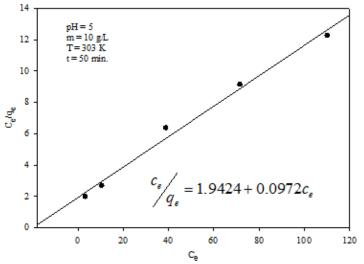


Fig.7. Langmuir isotherm for biosorption of Cd (II) by activated PKC

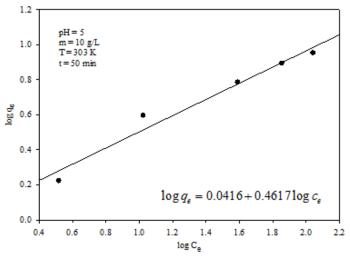


Fig.8. Freundlich isotherm for biosorption of Cd(II) by activated PKC

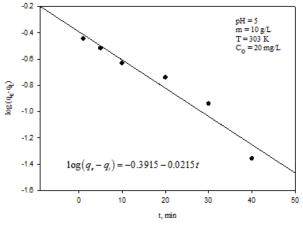


Fig. 9. Pseudo first order kinetics for Cd(II) biosorption by activated PKC

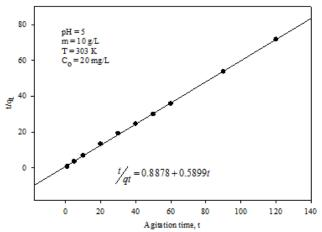


Fig.10. Pseudo second order kinetics for Cd(II) biosorption by activated PKC

<i>T</i> , K	ΔG (kJ/mol)	ΔH (J/mol)	ΔS (J/mol/K)	
293	-1.691	4.7525		
298	-1.711		5.7590	
303	-1.749			
313	-1.807			
333	-1.923			
363	-2.097			

Table 1. Thermodynamic parameters

ΔG (kJ/mol)	ΔH (KJ/mol)	ΔS (KJ/mol/K)	Biosorbent	Reference
Negative	40.14	0.14	Rice Husk	[61]
Negative	-21.49	3.798	Dead Sargassum Sp. biomass	[62]
Negative	-13.089	38.288	Hematite	[63]
Negative	14.12	-	Spent grain	[64]

Table 2. Thermodynamic parameters of other biosorbents

1.100
0.461
0.9680
10.28
0.050
0.9896
0.5

 Table 3. Isotherm model constants for cadmium biosorption

Use of palm kernel cake as low cost biosorbent for the removal of cadmium from aqueous solution

Biosorbent	q (mg g ⁻¹)	Reference	
Rice husk	2	[10]	
Sugarcane bagasse	24.7	[67]	
Tree fern	16.3	[68]	
Green coconut shell	285.7	[69]	
Waste Chinese herb	17.5	[70]	
Olive cake	65.4	[22]	
Exhausted olive cake	7.32	[71]	
Micro-particles of driedplant	11-28	[72]	
Cashew nut shell	14.29	[73]	
Coffee grounds	15.65	[27]	
Mangosteen	3.15	[26]	
Activated palm kernel cake	12.224	Present study	

Table 4.Comparision of biosorption capacity of various biosorbents for Cd(II) ions

Parameter
$K_{ad} = 0.0495$
$q_{e(Calc)} = 0.405$
$q_{e(Expt)} = 1.671$
$R^2 = 0.9483$
k = 0.391
$q_{e(Calc)} = 1.695$
$q_{e (Expt)} = 1.671$ $R^2 = 0.9996$
$R^2 = 0.9996$

Table 5. Kinetic models and their parameters

V.

Conclusion

From the present investigation, we can conclude that the low-cost natural biosorbent activated carbon derived from plam kernel cake can efficiently remove cadmium ions present in the aqueous solution. The removal % of the cadmium ions was dependent on the pH, contact time, initial cadmium ion concentration and biosorbent dose. Results showed that biosorption was a pH-dependent process and the maximum biosorption occurs at pH 5. Equilibrium was attained in 50 min. Kinetic data were successfully described by a pseudo-second-order model. Biosorption isotherms were modeled using the Langmuir, Freundlich models. Based on the correlation coefficients, the Langmuir model adequately described the biosorption of Cd(II) under all examined conditions. All results showed that activated PKC is an attractive alternate low-cost biosorbent for removal of cadmium ion from aqueous solution. This activated carbon derived from palm kernel cake was found to be an effective, economical and environmentally friendly biosorbent for the removal of cadmium ions from aqueous solution and may potentially be used for removal of other heavy metal ions too.

References

- T. Akar, S. Tunali, Biosorption characteristics of Aspergillus flavus biomass for removal of Pb(II) and Cu(II) ions from an aqueous solution. Bioresour Tech 97, 2006, 1780–1789.
- [2] Volesky, B.Volesky, Removal of heavy metals by biosorption, M.R. Ladisch, A. Bose (Eds.), Harnessing Biotechnology for the 21st Century, Amer. Chem. Soc., Washington, DC (1992), pp. 462-466
- [3] PN Cheremisinoff, Handbook of water and wastewater treatment technology. Marcel Dekker Inc., New York, 1995
- [4] M. Sitting, Handbook of toxic & hazardous chemicals and carcinogens, 3rd edn. Noyes Publications, Park Ridge, 1991
- [5] MC Vander Leeden, FL Troise, DK Todd, The water encyclopedia, 2nd edn. Lewis Publishers, Michigan, 1990
- [6] C. Xiong, C. Yao, L. Wang, J. Ke, Biosorption behavior of Cd(II) from aqueous solutions onto gel-type weak acid resin. Hydrometallurgy 98, 2009, 318–324.
- [7] GA. Drash, Increase of cadmium body burden for this century. Sci Total Environ 67, 1993, 75–89
- [8] S. Cay, A. Uyanik, A. Ozasik, Single and binary component biosorption of copper(II) and cadmium(II) from aqueous solutions using tea-industry waste. Sep. Purif. Technol. 38, 2004, 273–280
- MJ. Thun, TM Schnorr, AB Smith, WE. Halperin, RA. Lemen, Mortality among a cohort of U.S. cadmium production workers—an update. J. Natl. Cancer Inst. 7, 1985, 325–333
- [10] M. Ajmal, RA. Rao, S. Anwar, J. Ahmad, R. Ahmad, Biosorption studies on rice husk: removal and recovery of Cd (II) from waste water. Bioresour. Tech. 86, 2003, 147–149
- [11] PA. Brown, SA. Gill, SJ. Allen, Metal removal from wastewater using peat. Water Res 34(16), 2000, 3907–3916.
- [12] SK. Chandra, CT.Kamala, NS. Chary, Y. Anjaneyulu, Removal of heavy metals using a plant biomass with reference to environmental control. Int. J. Miner. Proc. 68(1–2), 2003, 37–45
- [13] GP. Park, Wk. Tae, YC. Myeoung, Ik KY, Activated carbon containing alginate biosorbent for the simultaneous removal of heavy metals and toxic organics. Process Biochem. 42, 2007, 1371–1377
- [14] A. Dubey, S. Shiwani, Biosorption of Lead using a new green material obtained from Portulaca plant. Int. J. Environ. Sci. Technol. 9(1), 2012, 15–20.
- [15] A. Netzer, DE. Hughes, Biosorption of copper, lead and cobalt by activated carbon. Water Res 18(8), 1984, 927–933.
- [16] BE. Reed, S. Arunachalam, B. Thomas, Removal of lead and cadmium from aqueous waste streams using granular activated carbon (GAC) columns. Environ. Prog. 13(1), 1994,60–64
- [17] JR. Deans, BG. Dixon, Uptake of Pb^{2+} and Cu^{2+} by novel biopolymers. Water Res 26(4), 1992, 469–472.

- [18] MJ. Horsfall, AA. Abia, Sorption of Cd(II) and Zn(II) ions from aqueous solutions by cassava waste biomass (Manihot sculenta Cranz). Water Res 37(20), 2003, 4913–4923
- [19] M. Ulmanu, E. Maraño'n, Y. Ferna'ndez, L. Castrillo'n, I. Anger, D. Dumitriu, Removal of copper and cadmium ions from diluted aqueous solutions by low cost and waste material biosorbents. Water Air Soil Pollut. 142(1–4), 2003, 357–373
- [20] SS. Alhluwalia, D. Goyal, Removal of heavy metals by waste tea leaves from aqueous solution. Eng. Life Sci. 5(2), 2003, 158– 162.
- [21] F. Manal, Biosorption of cadmium and lead by Phragmites australis L. biomass using factorial experiment design. Global J. Biotech. Biochem. 2(1), 2007, 10–20.
- [22] ZA. Al-Anber, MAD. Matouq, Batch biosorption of cadmium ions from aqueous solution by means of olive cake. J Hazard Mater 151(1), 2008, 194–201.
- [23] E. Pehlivan, T. Altun, S. Parlayici, Utilization of barley straws as biosorbent for Cu^{2+} and Pb^{2+} ions. J Hazard Mater. 164(2–3), 2009, 982–986.
- [24] NT. Abdel-Ghani, AK. Hegazy, GA. El-Chaghaby, Typha domingensis leaf powder for decontamination of aluminium, iron, zinc and lead: biosorption kinetics and equilibrium modeling. Int J Environ Sci Tech 6(2), 2009, 243–248
- [25] TK. Naiya,P. Chowdhury, AK. Bhattacharya, SK. Das, Saw dust and neem bark as low-cost natural biosorbent for adsorptive removal of Zn(II) and Cd(II) ions from aqueous solutions. J. Chem. Eng 148, 2009, 68–79.
- [26] R. Zein, R. Suhaili, F. Earnestly, Indrawati, E. Munaf, Removal of Pb(II), Cd(II) and Co(II) from aqueous solution using Garcinia mangostana L. fruit shell. J. Hazard. Mater. 181, 2010, 52–56.
- [27] N. Azouaoua, Z. Sadaouia, A. Djaafri, H. Mokaddema, Biosorption of cadmium from aqueous solution onto untreated coffee grounds: equilibrium, kinetics and thermodynamics. J Hazard Mater 184(1–3), 2010, 126–134.
- [28] A. Witek-Krowiak, RG. Szafran, S. Modelski, Biosorption of heavy metals from aqueous solutions onto peanut shell as a low cost biosorbent. Desalination 265, 2011, 126–134.
- [29] NAA. Babarinde, JO. Babalola, SO. Sanni, Isotherm and thermodynamic studies of the biosorption of Cd(II) from solution by maize leaf. Int. J. PhysSci. 2(8), 2007, 207–211
- [30] MF. Sawalha, JR. Peralta-Videa, J. Romeor-Gonzalez, JL. Gardea–Torresdey, Biosorption of Cd(II), Cr(II), and Cr(VI) by Saltbush (Atriplex Carnescens) biomass: thermodynamic and isotherm studies. J. Coll. Interface Sci. 300, 2006, 100–104.
- [31] J. Wang, C. Chen, Biosorption of heavy metals by Saccharomyces cerevisae: a review. Biotechnol. Adv. 24, 2006, 427–451.
- [32] E. Erdem, N. Karapinar, R. Donat. The removal of heavy metal cations by natural zeolites. Journal of Colloid and Interface Science, 280, 2004, 309-314.
- [33] NT. Abdel-Ghani, M. Hefny and GA. El-Chaghaby GAF, Removal of lead from aqueous solution using low cost abundantly available biosorbents. Int. J. Environ. Sci. Tech. 4(1), 2007, 67-73
- [34] Demirbas, M. Kobya, E. Senturk and T. Ozkan, Biosorption Kinetics for the removal of Cr (VI) from aqueous solutions on the activated carbons prepared from agricultural wastes. Water Resources. 30(4), 2004, 533-539.
- [35] C. Gimba, O. Ocholi and A. Nok, Preparation of activated carbon from Agricultural wastes: Kinetic and equilibrium studies. Journal of Hazardous Material. 137(3), 2004, 695-699
- [36] AAN. Babarinde, Biosorption of Zn(II) and Cd(II) by coconut husk and goat hair. Journal of Pure and Applied Sciences. 5(1), 2002, 81-85.
- [37] RA. Khalkhali and R. Omidrar, Biosorption of mercury ion from Aquiver Solution Using Activated Carbon. Polish Journal of Environmental Studies. 14(2), 2005, 185-188.
- [38] TE. Iyagba and OSE. Opete, Removal of Chromium and Lead from drill cuttings using activated palm kernel shell and husk. African Journal of Environmental Science and Technology. 3(7), 2009, 171-179.
- [39] S. Tangjuank, N. Insuk, V. Udeye and Tontrakoon, Cr (III) sorption from aqueous solutions using activated carbon prepared from cashew nut shells. International Journal of Physical Sciences. 4(8), 2009, 412-417.
- [40] A. Nurudeen, K. Oladoja and Akinola, Akinlab, Congo Red Biosorption on Palm Kernel Seed Coat, Ind. Eng. Chem. Res., 48 (13), 2009, pp 6188–6196.
- [41] AE. Ofomaja, E. Ukpebor, SA. Uzoekwe. Biosorption of Methyl violet onto palm kernel fiber: Diffusion studies and multistage process design to minimize biosorbent mass and contact time, Biomass and Bioenergy, Volume 35, Issue 10, 15 October 2011, Pages 4112-4123.
- [42] P. Chakravarty, NS. Sarma, HP. Sharma, Removal of Pb(II) from aqueous solution using heartwood of Areca catechu powder. Desalination 256,2010, 16 – 21.
- [43] I. Langmuir, The biosorption of gases on plane surfaces of glass, mica and platinmum. J. Am. Chem. Soc. 40, 1918, 1361 1368
- [44] S. Kumar, PK. Ramakrishnan, SD. Kirupha and S. Sivanesan, Thermodynamic and kinetic studies of cadmium biosorption from aqueous solution onto rice husk. Brazilian Journal of Chemical Engineering. Braz. J. Chem. Eng. vol.27 no.2 São Paulo Apr./June 2010
- [45] E. Cheraghi, E. Ameri., A. Moheb, Biosorption of cadmium ions from aqueous solutions using sesame as a low-cost biosorbent: kinetics and equilibrium studies, International Journal of Environmental Science and Technology, August 2015, Volume 12, Issue 8, pp 2579–2592
- [46] N. Azouaoua, Z. Sadaouia, A. Djaafri, H. Mokaddema, Biosorption of cadmium from aqueous solution onto untreated coffee grounds: equilibrium, kinetics and thermodynamics. J. Hazard Mater. 184(1–3), 2010, 126–134.
- [47] Y. Prasanna Kumar, P. King, VSRK. Prasad, Biosorption of zinc from aqueous solution using marine green algae-Ulvafasciata sp. Chem. Eng. J. 129, 2007, 161–166.
- [48] D. Brady, JR. Duncan, Bioaccumulation of metal cations by Saccharomyces cerevisiae. Appl. Microbiol Biotechnol. 41, 1994, 149–154.
- [49] M. Ajmal, RA. Rao, S. Anwar, J. AhmadJ, R. Ahmad, Biosorption studies on rice husk: removal and recovery of Cd (II) from wastewater. Bioresour Tech 86, 2003, 147–149.
- [50] P. Pavasant, R. Apiratikul, V. Sungkhum, P. Suthiparinyanont, S. Wattanachira, TF. Marhaba Biosorption of Cu^{2+} , Cd^{2+} , Pb^{2+} and Zn^{2+} using dried marine green macroalga Caulerpa lentillifera. Bioresour. Tech. 97, 2006, 2321–2329.
- [51] LM. Barros Júnior, GR. Maced, MML. Duarte, EP. Silva AKCL. Lobato, Biosorption of cadmium using the fungus Aspergillus niger, Brazilian Journal of Chemical Engineering, Braz. J. Chem. Eng. vol.20 no.3 São Paulo July/Sept. 2003
- [52] A. Oraon, N. Keshri, Ak. Gupta, Comparative Study of Biosorption Capacity of Cadmium on Banana Peel and Cactus for Different pH and Partical Size, International Journal of Innovative Research in Science, Engineering and Technology, Vol. 5, Issue 11, November 2016.
- [53] W. Saikaew, P. Kaewsarn, W. Saikaew, Pomelo Peel: Agricultural Waste for Biosorption of Cadmium Ions from Aqueous Solutions, International Journal of Chemical, Molecular, Nuclear, Materials and Metallurgical Engineering Vol:3, No:8, 2009

- [54] X. Qiao, W. Huang, Y. Bian, Effective Removal of Cadmium Ions from a Simulated Gastrointestinal Fluid by Lentinusedodes, Int. J. Environ. Res. Public Health. 2014 Dec; 11(12), 2014, 12486–12498.
- [55] H. El. Hassouni, D. Abdellaoui, S. El. Hani, R. Bengueddour, Biosorption of cadmium(II) and copper(II) from aqueous solution using red alga (Osmundeapinnatifida) biomass, J. Mater. Environ. Sci. 5 (4) (2014) 967-974
- [56] PA. Brown, JM. Brown, SJ. Allen, The application of Kudzu as a medium for biosorption of heavy metals from dilute aqueous waste streams. Bioresour Tech 78, 2001, 195–201.
- [57] MM. Al-Subu, The interaction effects of cypress (Cupressus sempervirens), cinchona (Eucalyptus longifolia) and pine (Pinushalepensis) leaves on their efficiencies for lead removal from aqueous solutions. AdvEnv Res 6, 2002, 569–576.
- [58] EI. El-Shafey, Behaviour of reduction-sorption of chromium(VI) from an aqueous solution on a modified sorbent from Rice Husk, Water air and soil pollution 163 (2005) 81–102.
- [59] KK. Singh, DC. Rupainwar, SH. Hasan, Low cost biosorbent 'Maize Bran' for the removal of cadmium[II] from wastewater, J. Ind. Chem. Soc. 82 (2005) 392–396.
- [60] KK. Singh, SH. Hasan, Removal of copper from wastewater using Rice Polish (Rice Bran), J. Ind. Chem. Soc. 82 (2005) 374–375
- [61] M. Ajmal, RAK. Rao, S. Anwar, J. Ahmad, R. Ahmad, Biosorption studies on rice husk: Removal and recovery of Cd(II) from wastewater, Bioresour. Technol. 86 (2003) 147–149.
- [62] CCV. Cruz, ACA. Costa da, CA. Henriques, AS. Luna, Kinetic modeling and equilibrium studies during cadmium biosorption by dead Sargassum sp. biomass, Bioresour. Technol. 91 (2004) 249–257.
- [63] DB. Singh, DC. Rupainwar, G. Prasad, KC. Jayaprakas, Studies on the Cd(II) removal from water by biosorption, J. Hazard. Mater 60 (1998) 29–40.
- [64] KS. Low, Ck. Lee, SC. Liew SC, Sorption of cadmium and lead from aqueous solutions by spent grain, Process Biochem. 36 (2000) 59–64.
- [65] XY. Yu, RX. Xu, C. Gao, T. Luo, Y. Jia, Jh. Liu, XJ. Huang, Novel 3D hierarchical cotton-candy-like CuO: surfactant-free solvothermal synthesis and application in As(III) removal. ACS Appl. Mater. Interfaces 4, 2012, 1954–1962.
- [66] NN. Nassar, Kinetics, mechanistic, equilibrium, and thermodynamic studies on the biosorption of acid red dye from wastewater by $<math>\gamma$ -Fe₂O₃ nanobiosorbents. Sep. Sci. Technol. 45, 1092–110
- [67] Krishnan KA, Anirudhan TS (2003) Removal of cadmium(II) from aqueous solutions by steam activated sulphurised carbon prepared from sugar-cane bagasse pith: kinetics and equilibrium studies. Water SA 29, 2010, 147–156
- [68] YS. Hoa, CC. Wang, Pseudo-isotherms for the sorption of cadmium ion onto tree fern. Process Biochem 39(6), 20047, 761–765
- [69] GH. Pino, LMS. Mesquita, ML. Torem, GAS. Pinto, Biosorption of cadmium by green coconut shell powder. Miner Eng 19, 2006, 380–387
- [70] Y. Liu, X. Chang, Y. Guo, S. Meng, Biosorption and preconcentration of lead and cadmium on waste Chinese herb Pang Da Hai. J Hazard Mater B 135, 2006, 389–394.
- [71] Z. Elouear, J. Bouzid, N. Boujelben, M. Feki, A. Montiel. The use of exhausted olive cake ash (EOCA) as a low cost biosorbent for the removal of toxic metal ions from aqueous solutions. Fuel 87, 2008, 2582–2589.
- [72] H. Benhimaa, M. Chiban, F. Sinan, P. Seta, M. Persin, Removal of lead and cadmium ions from aqueous solution by biosorption onto micro-particles of dry plants. Coll Surf B: Biointerfaces 6, 2008, :10–16.
- [73] S. Tangjuank, N. Insuk, J. Tontrakoon, V. Udeye. Biosorption of Lead(II) and Cadmium(II) ions from aqueous solutions by biosorption on activated carbon prepared from cashew nut shells. World Acad Sci Eng Technol 52, 2009, 110–116
- [74] S. Lagergren, About the theory of so-called biosorption of soluble substances, Kungliga Svenska Vetensk Handl. 24 (1898) 1–39.
- [75] YS. Ho, G. McKay, Pseudo-second order model for sorption processes, Process Biochem. 34 (1999) 451–465
- [76] CCV. Cruz, ACA. Da Costa, CA. Henriques, AS. Luna, Kinetic modeling and equilibrium studies during cadmium biosorption by dead Sargassum sp. Biomass, Bioresour. Tech. 91(3), 2004, 249–257.
- [77] S. Lagergren, SK. Vetenskapsakad, About the theory of so called biosorption of soluble substance. Handlingar 24(4), 1898, 1–39
- [78] G. McKay, Use of biosorbents for the removal of pollutants from waste waters. CRC Press, Boca, 1996
- [79] SY. Ho, G. Mckay, Pseudo-second order model for sorption process. Process Biochem 34, 1999, 451-465
- [80] S. Arivoli, and M. Thenkuzhali, Kinetic, mechanistic, thermodynamic and equilibrium studies on the biosorption of Rhodamine B. by acid activated low cost carbon. E-J. Chem, 5(2), 2008, 187-200.

S.Silas. "Use Of Palm Kernel Cake As Low Cost Biosorbent For The Removal Of Cadmium From Aqueous Solution." IOSR Journal of Environmental Science, Toxicology and Food Technology (IOSR-JESTFT), vol. 11, no. 9, 2017, pp. 38–50